TECHNICAL DATA SHEET - TOPWELL 22 SUPER




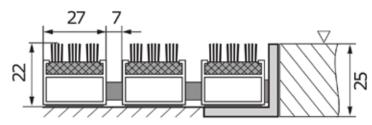
The foundation of TOPWELL 22 mm SUPER mats is 27 mm wide aluminium sections. which are connected by a stainless steel wire and separated by rubber rings, making it possible to roll the mat for better handling when cleaning.


Brush strips are firmly inserted into the aluminium sections.

The brush strips can be replaced after wearing.

Classification of fire response: Cfl-s1







Technical data

Design: brush strips

Dimensions: according to the client's require-

ments

Height: 22 mm

Weight: 16 kg / m²

Installation: at floor level in L-frame 25 / 25 / 3

mm or freely placed on the floor with aluminium tapered frame width of 45mm (up to 120cm) or

65mm

Resistence: maximum load 7t/100 cm²

Use: entrance areas to hotels, banks,

> restaurants, office buildings, but also in front of family houses

